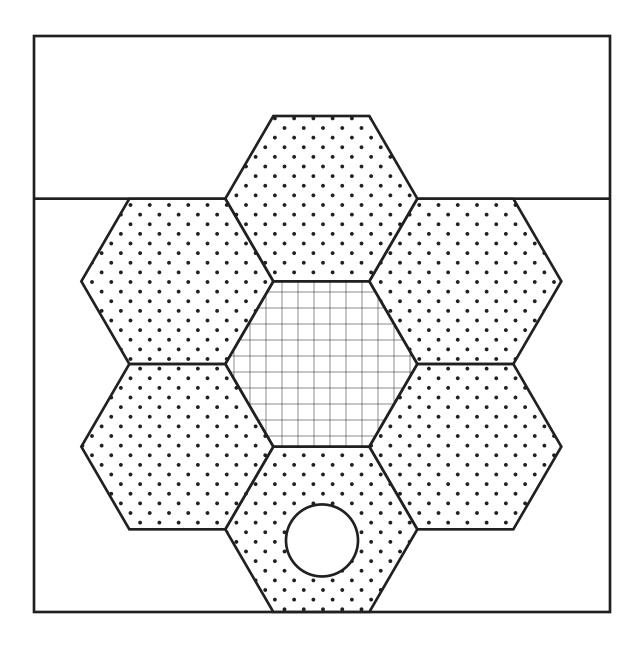


English Paper Piecing Travel Kit

Page 1 of 9




Scale test.

This square should measure 1" x 1".



English Paper Piecing Travel Kit

Page 2 of 9



Piece A - Pouch
Cut 1 fabric, 1 lining,
and 1 fusible interfacing

Piece B - Pocket
Cut 2 fabric and
1 fusible interfacing

Piece C - Divider
Cut 2 lining and
1 fusible interfacing

Piece D - Accordion
Cut 4 lining and
2 fusible interfacing

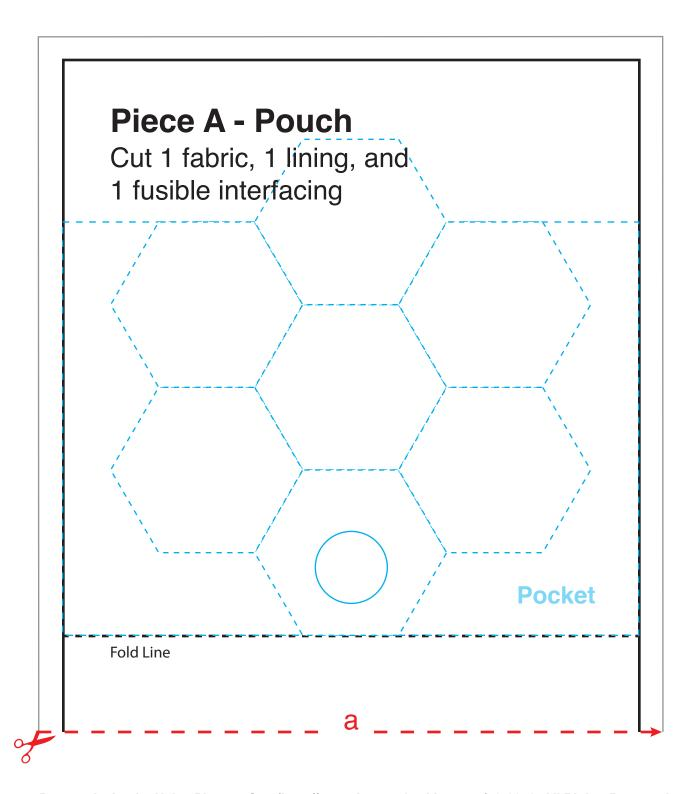
Piece E Flower Backing
Cut 2 lining and
2 fusible interfacing


Blue dotted lines indicate flower block placement only. Disregard when cuting out patterns.



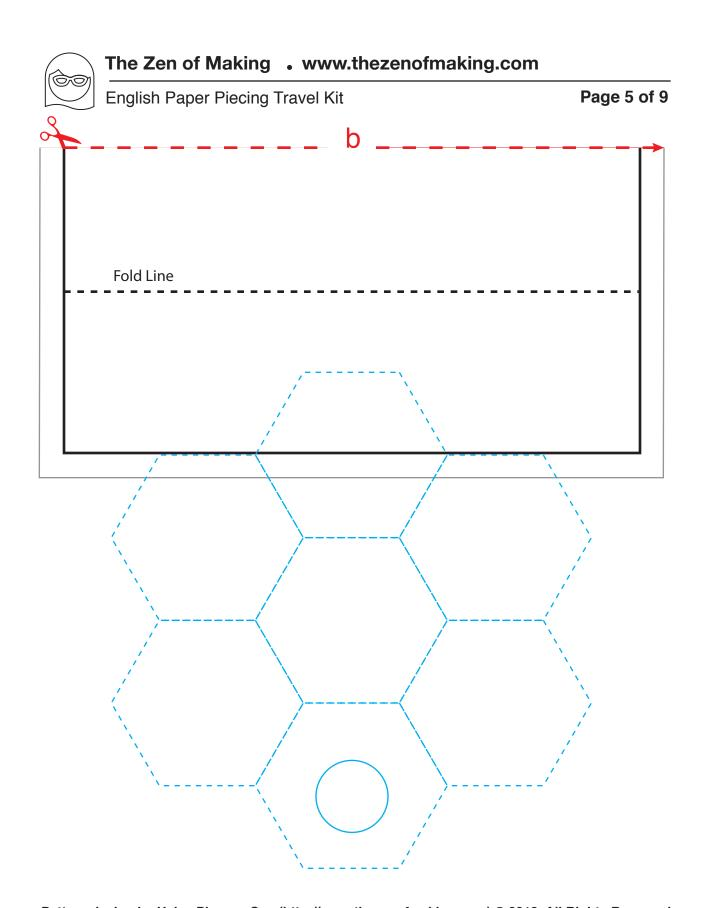
English Paper Piecing Travel Kit

Page 3 of 9





Pattern design by Haley Pierson-Cox (http://www.thezenofmaking.com) © 2013. All Rights Reserved.



Pattern design by Haley Pierson-Cox (http://www.thezenofmaking.com) © 2013. All Rights Reserved.



English Paper Piecing Travel Kit

Page 6 of 9

# Piece B - Pocket

Cut 2 fabric and 1 fusible interfacing



English Paper Piecing Travel Kit

Page 7 of 9

# Piece C - Divider

Cut 2 lining and 1 fusible interfacing



English Paper Piecing Travel Kit

Page 8 of 9

### Piece D - Accordion

Cut 4 lining and 2 fusible interfacing

Fold Line



English Paper Piecing Travel Kit

Page 9 of 9

